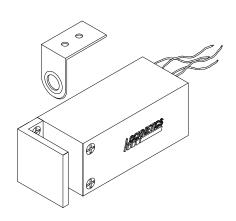


442S Series Cabinet Lock

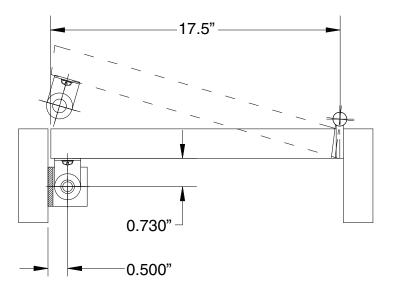
SCHLAGE

Installation Instructions

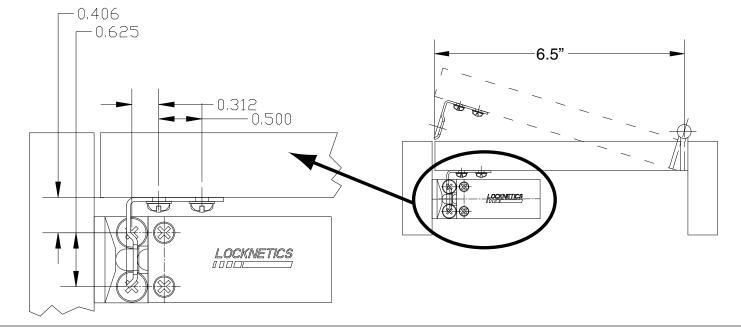


Installation

Vertical Mounting Style may be used when the overall door width is a minimum of 17 $\frac{1}{2}$ ".



2 Horizontal Mounting Style may be used when the overall door width is a minimum of 6 $\frac{1}{2}$ ".



Wiring Installation

Figure 1 - 12V Configuration

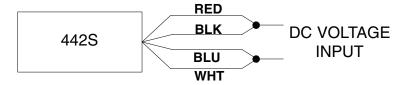
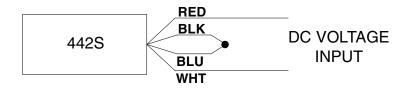


Figure 2 - 24V Configuration



Spike Suppressor Installation

Install your suppressor across the input voltage wires as close to the solenoid as possible.

