

CT5000

Offline Controller



Overview

The CT5000 is an offline single opening controller designed for applications where the security and convenience of offline electronic access control is desired, but an integrated electronic lock may not be practical. It is an ideal solution for narrow stile aluminum store front applications because it can work with a variety of readers, as well as interface with peripheral devices such automatic operators, electric strikes, and electromagnetic locks.

The CT5000 is compatible with many brands and types of credential technologies including magnetic stripe (tracks 1, 2, and 3), 125 kHz proximity, and 13.56 MHz smart cards. It also supports a variety of card functions including: normal, toggle, freeze, pass through, construction, lockdown and card + PIN applications.

As a complement to your facility's portfolio of CO Series and AD Series devices and networked readers, CT5000 is also capable of upgrade should your needs change to a wireless networked solution.

With the addition of a networked communication board and upgraded firmware, the CT5000 becomes a wireless reader interface capable of communicating via 900MHz signal to an AD Series PIM400. As a wireless reader interface, it can connect to your networked access control system, eliminating the need to run additional wires to the door, saving you time and money on installation.

Features & Benefits

- Three form C relay outputs and three inputs that can include door position and request to exit
- CT5000 strike relay can be configured to fail safe or fail secure
- Upgradable to a wireless reader interface configuration to allow networked communication as your security needs evolve
- Supports up to two parallel Wiegand or Clock & Data reader inputs on a single opening
- Programmable via Schlage Utility Software (SUS) mobile app on compatible Android™ devices and SUS-A cable
- Includes a 15' cable and wallplate connection to enable programming using the SUS Android mobile app from a remote connection point with a 125' cable option
- Up to 5,000 unique users¹ with audit trail of up to 5,000 events¹
- Up to 16 holidays and 8 time zones enables auto lock and unlock during specified periods with Schlage Express software use
- Door monitoring capable including door position and request-to-exit (remote release)

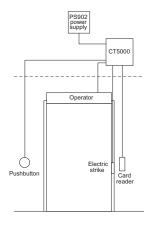
1. Depending on your access control software

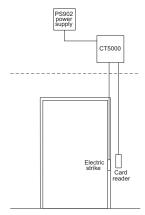


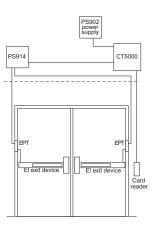
CT5000 Offline Controllers

The CT5000 can be used for front door applications with an automatic operator, electric strike and card reader.

For narrow stile applications, the CT5000 can be used with an electric strike and card reader The CT5000 and a card reader along with the Von Duprin 914 Power Supply can control two EL exit devices for double door applications







Note: PS902 and Von Duprin PS914 are sold separately.

CT5000 Offline Co	ontroller Specifications	
Users		Up to 5000
Audits		Up to 5000
Power supply		12 VDC or 24 VDC (sold separately, must be UL 294 Class 2 listed power supply)
Voltage range		9.5 VDC to 26 VDC
Connector cable specifications	DC power input	18AWG, 2 conductor (Belden 8760 or equivalent) up to 1000 ft (305 m)
	Credential readers (x2)	Data signals: 22AWG, 6 conductor (Alpha 1296C or equivalent) up to 500 feet (152 meters) Reader tamper signals: 18AWG, twisted pair shielded (Belden 8760 or equivalent) up to 500 feet (152 meters)
	Strike/aux relay outputs	18AWG, 2 conductor (Belden 8760 or equivalent) up to 2000 feet (610 meters)
Relay output tolerances	Strike output relay	Form C relay; 6 amps @ 24VDC or 6 amps @ 20 VAC or 3 amps @ 240 VAC
	Auxiliary output relay	Form C relay; 6 amps @ 24VDC or 6 amps @ 20 VAC or 3 amps @ 240 VAC
	Alarm output relay	Form C relay; 6 amps @ 24VDC or 6 amps @ 20 VAC or 3 amps @ 240 VAC
Operating temperature		-31°F (-35°C) to 151°F (66°C)
Operating humidity		0 - 100% condensing
Certifications		UL 294; Canada UL; FCC Part 15; RoHS
Dimensions		10.43" x 7.28" x 3.79" 26.49 cm x 18.49 cm x 9.63 cm
Programming method		Manually programmed via compatible keypad or computer programmed via the Schlage Utility Software (SUS) mobile app on compatible Android devices and SUS-A cable. Also supports the legacy Schlage Handheld Device (HHD) with SUS.
Optional accessories		125 foot USB remote cable connector, PS902, PS904 or Von Duprin® PS914 (sold separately)

Credential Compatibility (Software & Reader Dependent)		
Magnetic stripe card	Field configurable track 1, 2, or 3	
Proximity card	Schlage, ISONAS* (34X, 35X, 35C, 37X bit formats), HID; GE/CASI ProxLite™ and AWID* 26 bit format	
Smart card	Schlage MIFARE* DESFire*, HID iCLASS* CSN only 26 bit format, PIV and PIV-I	

The Following Readers are UL 294 Listed for Use With the CT5000:

- Essex Electronics model KTP-162
- Mercury Security models MR-5 and MR-20
- Schlage model PR10
- Schlage models MTB11, MTB15, MTKB15, MT11, MT15, MTK15, MTMS15, MTMSK15, and SM10

Allegion, the Allegion logo, Schlage and the Schlage logo are trademarks of Allegion plc, its subsidiaries and/or affiliates in the United States and other countries. All other trademarks are the property of their respective owners.



