

PS906



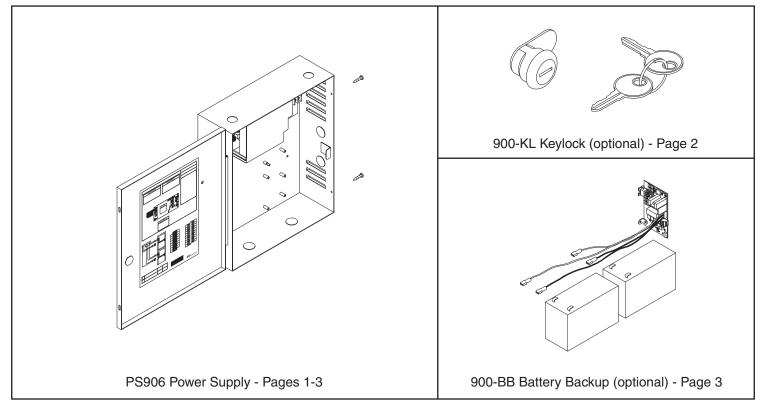
Installation Instructions

Power Supply

🛕 DANGER 🛕

To avoid risk of electric shock, turn off AC power before installing or servicing PS906 power supply

These instructions cover the following parts:



PS906 Power Supply Specifications:

Input	120/240 VAC, 2.4 A, 50/60Hz, High Voltage Class 1 Wiring Required	
Output	6 Amp DC @ 12/24 VDC	
Enclosure	14" H x 12" W x 4" D (8 knockouts, 1/2" or 3/4")	
Temperature Range	32°-120° F (0°- 49° C)	
Fuse	F1, T6.3A	
		sk of fire, replace fuse with same type and rating
Compliance	UL 294, ULC-S318, RoHS, & FCC Part 15, Class 1 Output	
Compatible Boards	900-2RS	INST. INSTRUCTIONS - 24125007
(Optional, 3 boards maximum)	900-4R	INST. INSTRUCTIONS - 44487106
	900-4RL	INST. INSTRUCTIONS - 44487080
	900-8F	INST. INSTRUCTIONS - 44487106
	900-8P	INST. INSTRUCTIONS - 44487106
Fire Alarm Input Board (Optional)	900-FA (Requires one option board above)	INST. INSTRUCTIONS - 44487072
Battery Backup Board (Optional)	900-BB	INST. INSTRUCTIONS - 44487064
AC Monitor Output	Form C Contacts, 30 VDC, 1 Amp, Resistive Load	

Mounting notes

The PS906 must be installed in accordance with the article 760 of the National Electrical Code or NFPA 72 Canadian Electrical Code, or any other applicable codes.

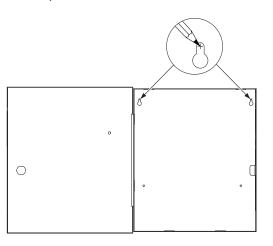
Install the PS906 indoors within the protected premises.

Check national and local codes for additional installation requirements.

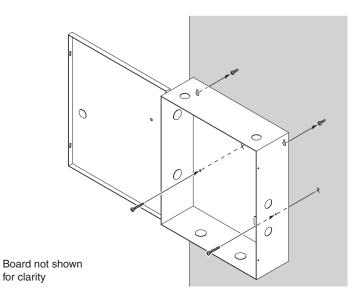
Enclosure must be firmly mounted to a solid surface using hardware suitable for the surface.

1 Mount power supply

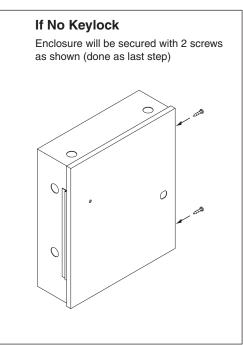
1a Mark 2 Top Holes

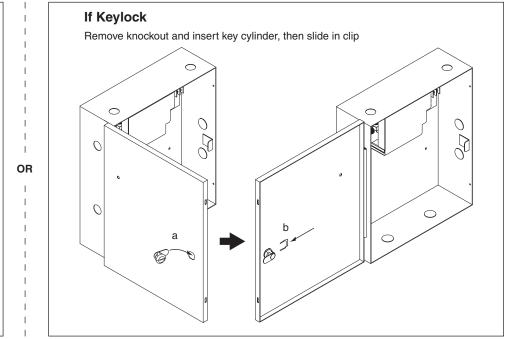


1b Secure Enclosure with 4 Screws

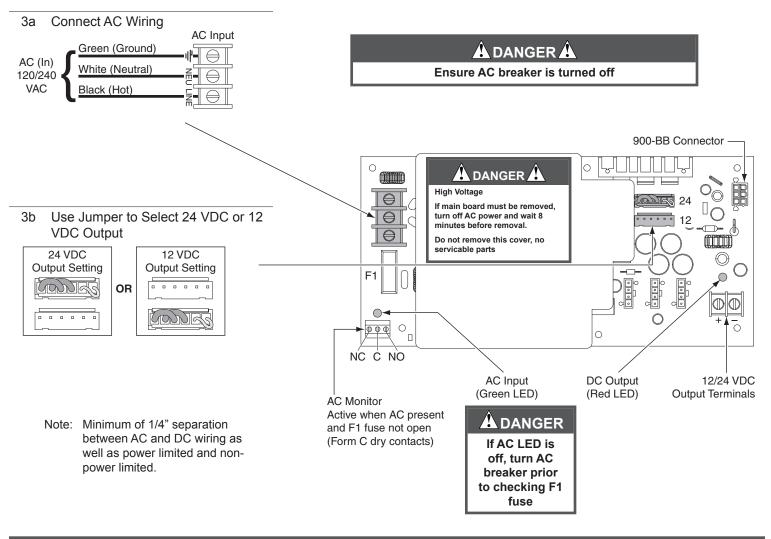


2 Secure enclosure door



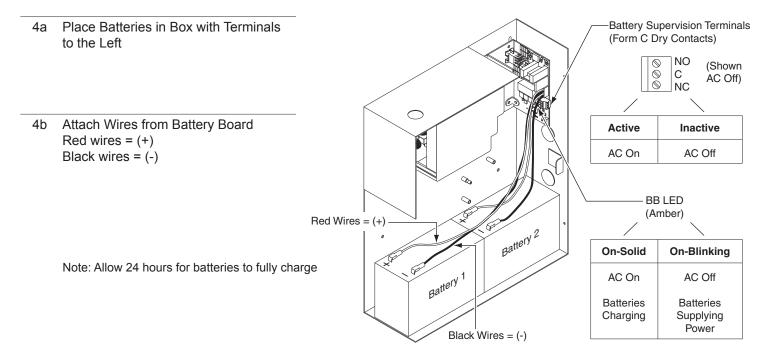


3 PS906 Setup and testing

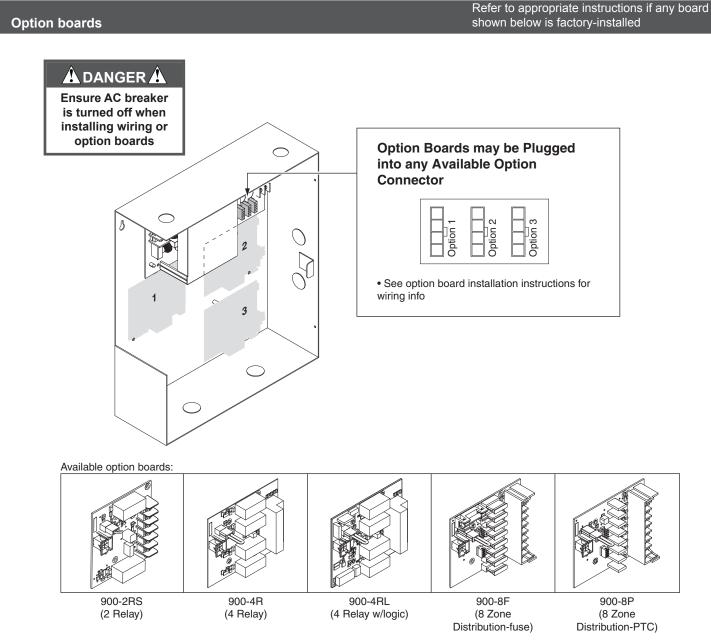


4 Install 900-BB Battery backup (if included)

Refer to 900-BB instructions for additional info



- Verify AC LED is On = GREEN
- Verify DC LED is On = RED
- Verify BB LED (if applicable) is On = AMBER



NOTE: When installation is complete, secure enclosure door with screws (provided) or keylock.

Customer Service			
1-877-671-7011	www.allegion.com/us		